



AK5 Polyclonal Antibody

Catalog No	BYab-14649
Isotype	IgG
Reactivity	Human;Mouse
Applications	WB;IHC;IF;ELISA
Gene Name	AK5
Protein Name	Adenylate kinase isoenzyme 5
Immunogen	The antiserum was produced against synthesized peptide derived from human AK5. AA range:391-440
Specificity	AK5 Polyclonal Antibody detects endogenous levels of AK5 protein.
Formulation	Liquid in PBS containing 50% glycerol, 0.5% BSA and 0.02% sodium azide.
Source	Polyclonal, Rabbit,IgG
Purification	The antibody was affinity-purified from rabbit antiserum by affinity-chromatography using epitope-specific immunogen.
Dilution	WB: 1/500 - 1/2000. IHC: 1/100 - 1/300. ELISA: 1/5000 IF 1:50-200
Concentration	1 mg/ml
Purity	≥90%
Storage Stability	-20°C/1 year
Synonyms	AK5; Adenylate kinase isoenzyme 5; AK 5; ATP-AMP transphosphorylase 5
Observed Band	25kD
Cell Pathway	Cytoplasm .
Tissue Specificity	Brain specific.
Function	catalytic activity:ATP + AMP = 2 ADP.,function:Active on AMP and dAMP with ATP as a donor. When GTP is used as phosphate donor, the enzyme phosphorylates AMP, CMP, and to a small extent dCMP.,similarity:Belongs to the adenylate kinase family.,subunit:Monomer.,tissue specificity:Brain specific.,
Background	adenylate kinase 5(AK5) Homo sapiens This gene encodes a member of the adenylate kinase family, which is involved in regulating the adenine nucleotide composition within a cell by catalyzing the reversible transfer of phosphate groups among adenine nucleotides. This member is related to the UMP/CMP kinase of several species. It is located in the cytosol and expressed exclusively in brain. Alternatively spliced transcript variants encoding distinct isoforms have been

Nanjing BYabscience technology Co.,Ltd

网址: www.njbybio.com 官方热线: 025-5229-8998 监督电话: 15950492658



国内优质抗体供应商 精准的 WB 检测服务 24H 在线服务, 欢迎咨询



identified for this gene. [provided by RefSeq, Jul 2008],


matters needing
attention

Avoid repeated freezing and thawing!

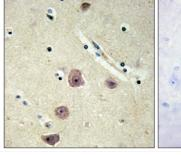
Usage suggestions

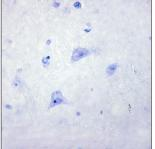
This product can be used in immunological reaction related experiments. For more information, please consult technical personnel.

Products Images



Western Blot analysis of various cells using AK5 Polyclonal Antibody





Immunohistochemistry analysis of paraffin-embedded human brain tissue, using AK5 Antibody. The picture on the right is blocked with the synthesized peptide.

Nanjing BYabscience technology Co.,Ltd

网址: www.njbybio.com 官方热线: 025-5229-8998 监督电话: 15950492658