



dTMP Kinase Polyclonal Antibody

Catalon No.	PVah 02020
Catalog No	BYab-03828
Isotype	IgG
Reactivity	Human;Rat;Mouse;
Applications	WB;IHC;IF;ELISA
Gene Name	DTYMK
Protein Name	Thymidylate kinase
Immunogen	The antiserum was produced against synthesized peptide derived from human DTYMK. AA range:1-50
Specificity	dTMP Kinase Polyclonal Antibody detects endogenous levels of dTMP Kinase protein.
Formulation	Liquid in PBS containing 50% glycerol, 0.5% BSA and 0.02% sodium azide.
Source	Polyclonal, Rabbit,IgG
Purification	The antibody was affinity-purified from rabbit antiserum by affinity-chromatography using epitope-specific immunogen.
Dilution	WB: 1/500 - 1/2000. IHC: 1/100 - 1/300. ELISA: 1/20000 IF 1:50-200
Concentration	1 mg/ml
Purity	≥90%
Storage Stability	-20°C/1 year
Synonyms	DTYMK; CDC8; TMPK; TYMK; Thymidylate kinase; dTMP kinase
Observed Band	22kD
Cell Pathway	nucleus,mitochondrion,mitochondrial intermembrane space,mitochondrial matrix,cytosol,
Tissue Specificity	Brain,Muscle,Testis,
Function	catalytic activity:ATP + dTMP = ADP + dTDP.,function:Catalyzes the conversion of dTMP to dTDP.,pathway:Pyrimidine metabolism; dTTP biosynthesis.,similarity:Belongs to the thymidylate kinase family.,
Background	catalytic activity:ATP + dTMP = ADP + dTDP.,function:Catalyzes the conversion of dTMP to dTDP.,pathway:Pyrimidine metabolism; dTTP biosynthesis.,similarity:Belongs to the thymidylate kinase family.,
matters needing attention	Avoid repeated freezing and thawing!

Nanjing BYabscience technology Co.,Ltd




国内优质抗体供应商 精准的 WB 检测服务 24H 在线服务,欢迎咨询



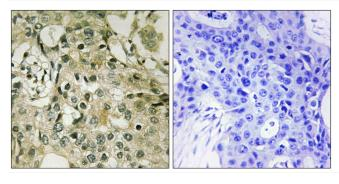
Usage suggestions

This product can be used in immunological reaction related experiments. For more information, please consult technical personnel.

Products Images



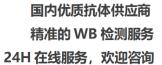
Western Blot analysis of various cells using dTMP Kinase Polyclonal Antibody diluted at 1:500



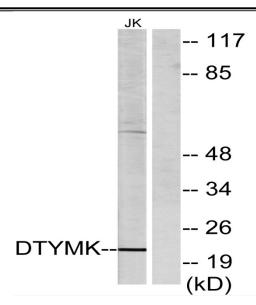
Immunohistochemistry analysis of paraffin-embedded human breast carcinoma tissue, using DTYMK Antibody. The picture on the right is blocked with the synthesized peptide.

Nanjing BYabscience technology Co.,Ltd









Western blot analysis of lysates from Jurkat cells, using DTYMK Antibody. The lane on the right is blocked with the synthesized peptide.